


# OnDeck App - iPhone

- ❖ The OnDeck app is available through the iTunes App Store, free of charge.



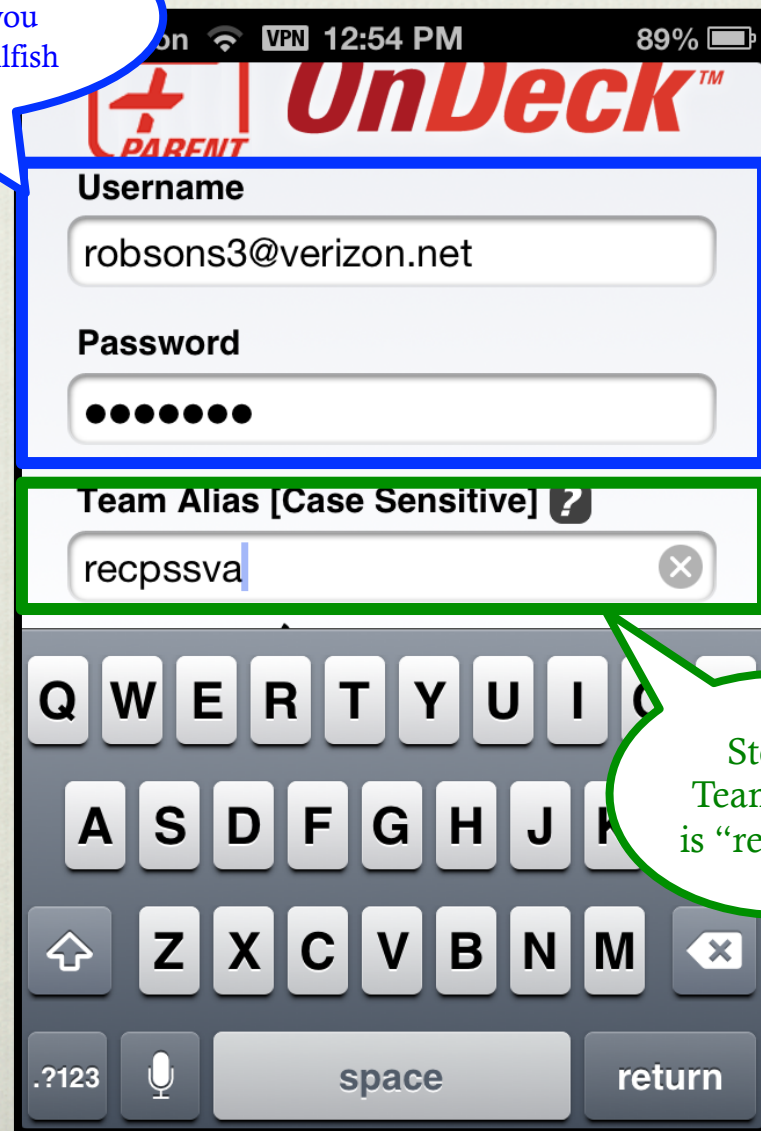



# OnDeck App – Steps 1-3

**Step 1:**  
Once  
installed,  
open the app.

**Step 2:**  
Use the same Username  
and Password that you  
use to login to the Sailfish  
Team Website.

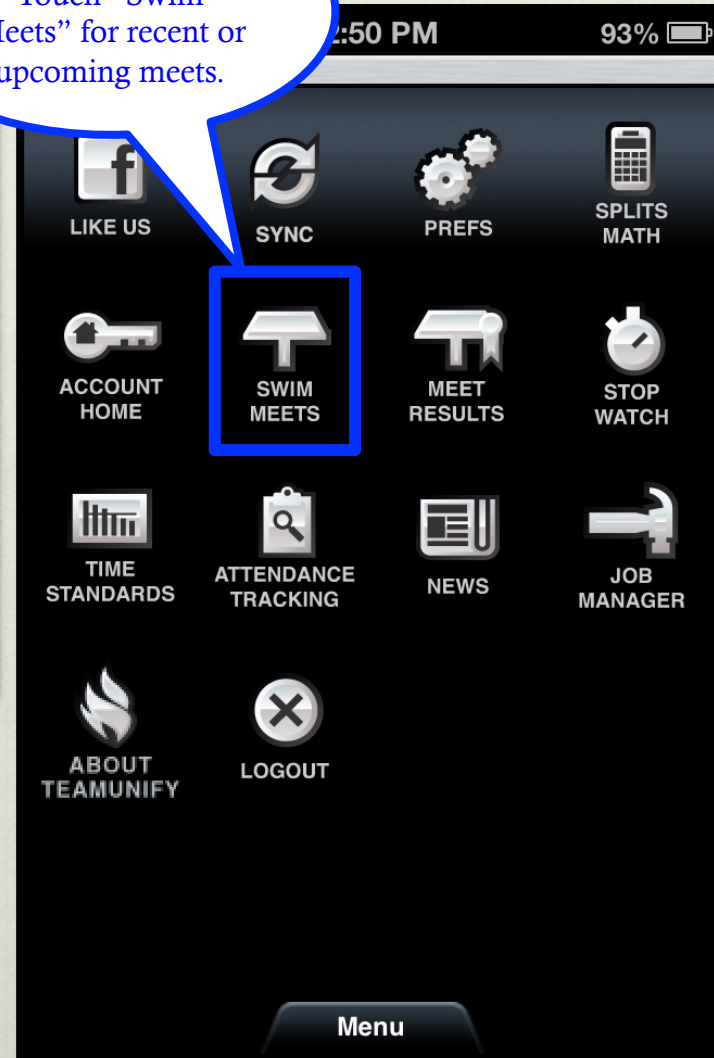
**Step 3:**  
Team Alias  
is “recpssva”



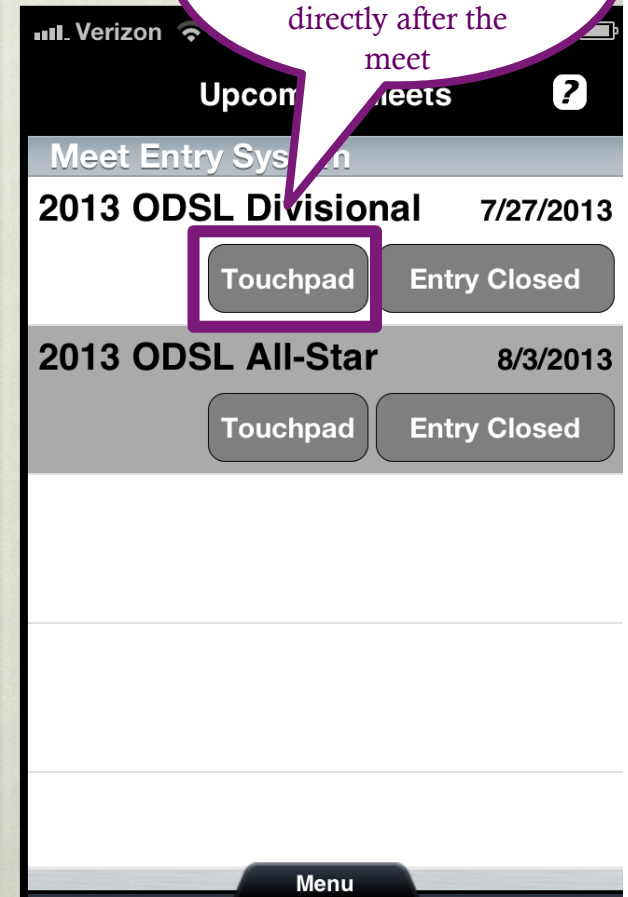
# OnDeck App – Steps 4-6a



Step 5a:  
Touch “Swim  
Meets” for recent or  
upcoming meets.



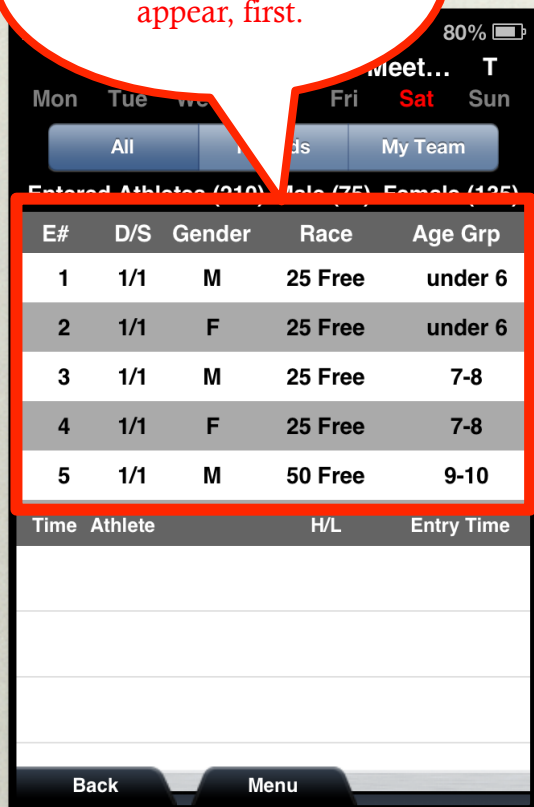
Step 6a:  
Touch “TouchPad”  
for real-time results  
during meet and  
directly after the  
meet





# OnDeck App - Steps 7a-9a

All of the events for the entire meet will appear, first.

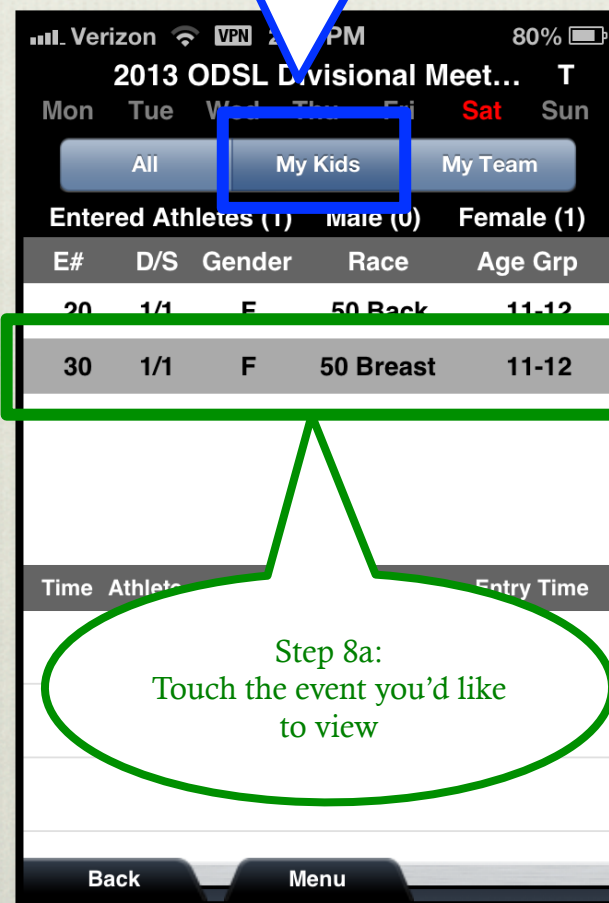


E#	D/S	Gender	Race	Age Grp
1	1/1	M	25 Free	under 6
2	1/1	F	25 Free	under 6
3	1/1	M	25 Free	7-8
4	1/1	F	25 Free	7-8
5	1/1	M	50 Free	9-10

Time Athlete H/L Entry Time

Back Menu

Step 7a:  
Touch "My Kids" and  
your children's events will  
appear.



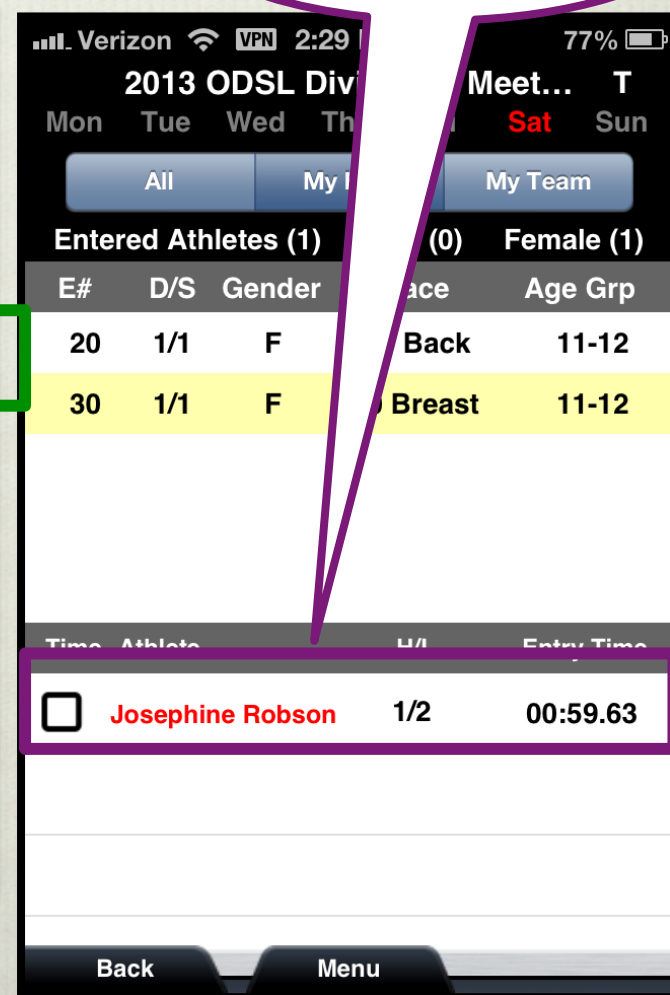
E#	D/S	Gender	Race	Age Grp
20	1/1	F	50 Back	11-12
30	1/1	F	50 Breast	11-12

Time Athlete H/L Entry Time

Back Menu

Step 8a:  
Touch the event you'd like  
to view

Step 9a:  
Touch your child's name.



E#	D/S	Gender	Race	Age Grp
20	1/1	F	Back	11-12
30	1/1	F	Breast	11-12

Time Athlete H/L Entry Time

☐ Josephine Robson 1/2 00:59.63

Back Menu



# OnDeck App - Step 10a

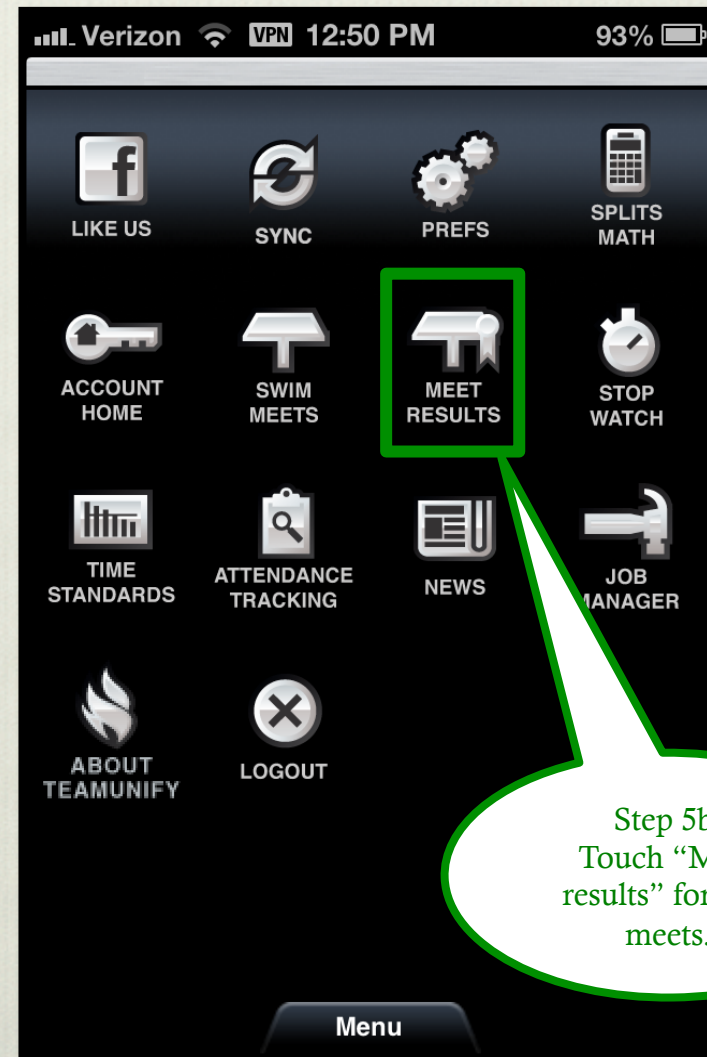
Your child's seed time appears as "Previous". Their time for this particular event is listed as "New". If they shaved time off their seed time, the delta is shown in green. If they added time, it shows up in red

The screenshot shows the OnDeck app interface for a swimmer named Josephine Robson, 50 Breast. The event is the 2013 ODSL Divisional Meet @ PSS w/TBS, PCB & SGC. The Finals section shows an Entered time of 59.63 and a Finished time of 57.58. A Facebook share icon (fb) is highlighted with a green box. Below this is a table with columns: #, Delta, Previous, New, and Running Time. The table shows a result for #1 with a Delta of -2.05 (in green), Previous time of 59.63, New time of 57.58, and Running Time of 57.58. A blue box highlights the entire table. At the bottom are buttons for Back, Menu, and Show Stndrds.

#	Delta	Previous	New	Running Time
1	- 2.05	59.63	57.58	57.58
	- 2.05	59.63	57.58	

Step 10a:  
If you wish to share this result with your Facebook family and friends, you can do so by touching the "fb" emblem.

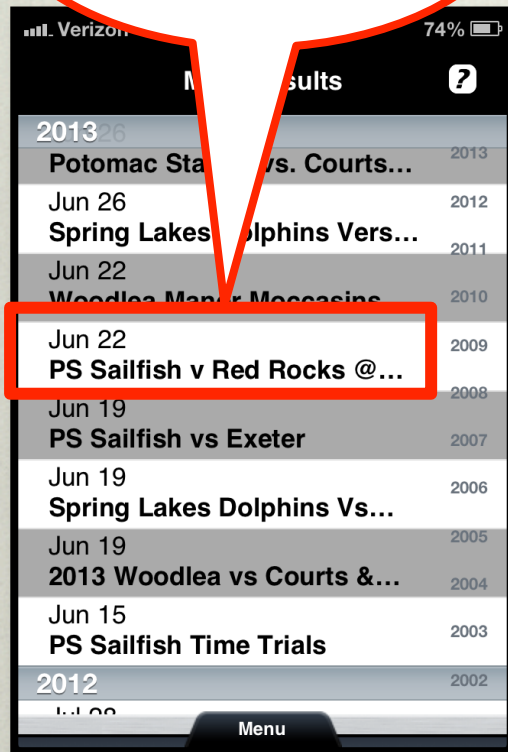
# OnDeck App - Step 5b



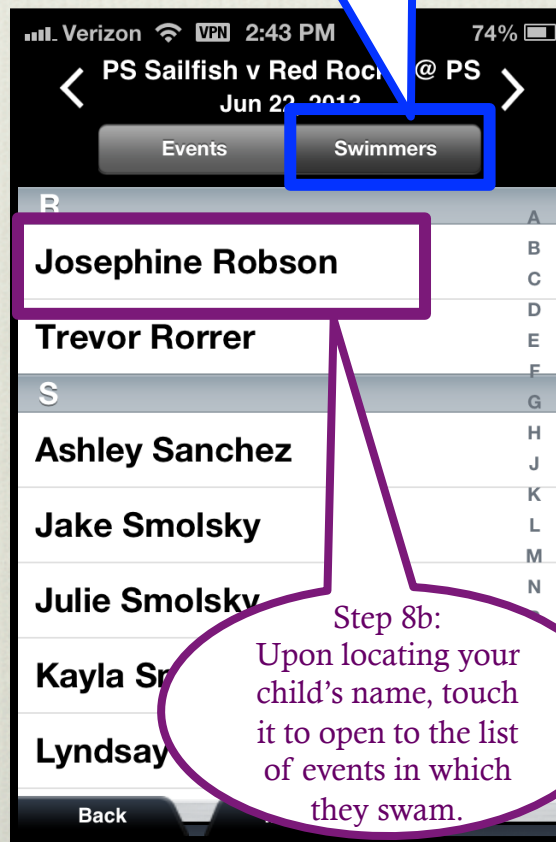


# OnDeck App – Steps 6b-8b

Step 6b:  
Scroll through to  
locate the meet you'd  
like to review. Touch  
the meet to open it.




Step 7b:  
Touch "Swimmers"  
to view the list of  
swimmers. Scroll to find  
your child's name



Step 8b:  
Upon locating your  
child's name, touch  
it to open to the list  
of events in which  
they swam.

The list of events  
will appear like so...



# OnDeck App - Step 9b

Step 9b:  
Touch the event for  
which you'd like to view  
the details.



PS Sailfish v Red Rocks @ PS	
Josephine Robson	
50 Free (F) 11-12	00:46.16 (S)
50 Back (F) 11-12	00:51.71 (S)
50 Fly (F) 11-12	01:02.99 (S)

Back Menu

Verizon VPN 2:43 PM

74%

PS Sailfish v Red Rocks @ PS  
50 Back (F) 11-12  
Josephine Robson

Finals

00:51.71 (S)

#	Delta	Entry Lap	Lap	Time
1	- 2.28	53.99	51.71	51.71

The details will appear just like they did Step 10a. The only difference being that you cannot upload these results to Facebook.

Back

Menu

Show Stndrds



# OnDeck App Notes

- ❖ If attempting to view details for a future meet that has not been seeded, yet, you will get a message that says, “Notice: Heat/Lane assignments will auto-populate when event is seeded.”
- ❖ Once the meet has been seeded, you’ll be able to see your child’s heat and lane assignments, immediately, and not have to wait for the meet sheet.
- ❖ There are many more aspects to this app, than what I’ve outlined in this document. So feel free to explore.
- ❖ If, in 2014, you open the app and aren’t seeing any 2014 meets even though they are listed on the team website, delete and re-install the app. I ran into this issue and reinstalling it fixed the problem.